



Trade union workshop Climate change and the Sustainable Development Goals

ETUC Sustainable Growth & Decent Work Index (#EU_SDG8i)





Introduction to the 2030 Agenda for Sustainable Development



- 25/09/2015 UN General Assembly "Transforming our World: The 2030 Agenda for Sustainable Development"
- Key Components of the 2030 Agenda
 - o a Declaration,
 - 17 Sustainable Development Goals (SDGs),
 - o a set of 169 Targets linked to each goal,
 - o set of Indicators linked to each Target to measure progress in implementation

DECLARATION

"...achieving sustainable development in its three dimensions — economic, social and environmental — in a balanced and integrated manner".

PLEDGE

"...no one will be left behind"

VISION

"We envisage a world free of poverty, hunger, disease and want, where all life can thrive [...] a world free of fear and violence; [...] a world of universal respect for human rights and human dignity, the rule of law, justice, equality and nondiscrimination; [...] a world in which every country enjoys sustained, inclusive and sustainable economic growth and decent work for all.



The 17 SDGs




































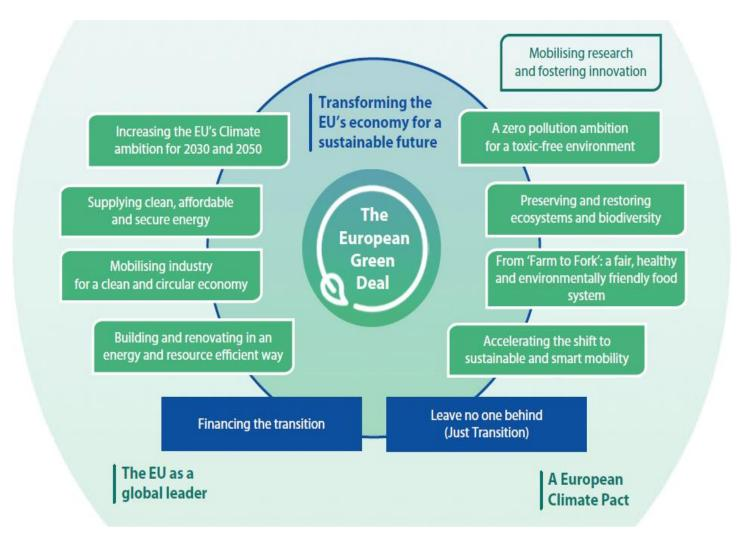






EU Climate action














REPowerEU



The pivotal role of SGD 8





ILO

"Goal 8 is probably the most critical goal for trade unions. The Goal seeks to promote sustained, inclusive and sustainable economic growth coupled with full and productive employment and decent work for all."

Decent work must be placed at the heart of macroeconomic policies of countries.

Decent Work strategic objectives:

- the pursuit of full employment
- to ensure rights at work
- social protection
- social dialogue

Principle of **centrality of Goal 8** (*Promote sustained, inclusive and sustainable economic growth, full and productive employment and decent work for all*).

- Positive spill-over effects on other SDGs
- Efficient and inclusive way to manage transitions
- Speed up innovative solutions

UN 2030 Agenda interconnected with the European Pillar of Social Rights (**EPSR**). Framework policies for the EU

SDG 8 is key to address the social and economic impacts of the Covid-19 crisis and the Russian war in Ukraine. Through its targets on workers protection, decent work, social protection and on inclusive growth, Goal 8 drives the 2030 Agenda forward and plays a fundamental role in trade unions' call for a New Social Contract between governments, business and workers.

Social area

Antipoverty plans; Social transfers: Gender sensitive policies

Increasing lower incomes; Nondiscrimination/equal opportunities; Progressive taxation; Economic democracy

Improving working conditions; Women in top positions












Stronger democratic Institutions; Double EU budget + own resoures; Social dialogue and Multilateralism; Rule of law





Recovery plan

Growth (inclusive and sustainable); Decouple economic growth from environmental degradation; Employment - Quality jobs (skills, gender gaps, H&S, precariousness, social protection, etc.; SME and access to finance



EPSR



National energy and climate plans, climate related hazards/risks, education; green taxation

Investment area



Public water – preserving mountains, forests, wetlands, rivers, lakes – fighting pollution



Green energy – energy efficiency infrastructures



R&D - Freight transport -Industry/manufacturing – CO² emission reduction



Housing – Transport – cultural and natural heritage - disaster prevention – technologies for public services



Efficiency natural resources – waste treatment- sustainable tourism – circular economy



Education, training, skills (reskill and upskill) - Education infrastructures





Rural areas - agriculture sustainable fishing



End of epidemics deseases; prevention services; Achieve universal health coverage; quality essential healthcare services and affordable essential medicines and vaccines for all; Societal Wellbeing

The ETUC EU_SDG8 index



Sustainable Growth & Decent Work Index" (#EU_SDG8i)

- assesses the implementation of Goal 8 in Europe
- uses SDG 8 indicators + other indicators (reinforcing connection decent work <-> sustainability)
- contributes to policy proposals at European and national level,
- orientates policy decisions for a quick progress toward all SDGs.

It is a **synthetic indicator**, useful to monitor social progress in Europe, that assess, ranks and benchmarks the Member States' performance according to three composite indicators:

- economic wellbeing of people;
- quality of labour institutions;
- vulnerability of workers.

These indicators are also correlated to other SDG targets, as well as to key policy areas such as digitalisation (DESI - Digital Economy and Society Index), and the Green Deal indicators.

ETUC partnered with ASviS (*Italian Alliance for Sustainable Development*) to develop an EU-specific approach to the monitoring of SDG8.



A synthetic index...



...to measure the potential for social and economic sustainability of a country, and to analyse correlations with indicators of digitalisation and climate/environment protection...

EU27 database

Multidimensional assessment of SDG8

Selection criteria:

- Theoretical relevance
- EU27 coverage
- Data availability over time (last 12 years)
- 24 indicators (also TUs)

Three sub-domains

within the #EU_SDG8i:

- Economic well-being
- Employment Quality
- Labour vulnerability

Estimating a global index for SDG8

A **synthetic index** to:

- Evaluate the country's performance with respect to SDG8
- Measure differences among countries
- Monitor changes over time



Tertiary educational attainment	% of population aged 30 to 34	+
Proportion of small-scale industries in total industry	%	+
Real GDP growth rate	% change on previous period	+
GNI per capita, PPP	current international \$	+
People at risk of income poverty after social transfers	%	-
Income share of the bottom 40 % of the population	% of income	+
In-work at-risk-of-poverty rate	% of people aged 18 and over	-
Positions held by women as board members	% of positions	+



Employment rate	% of population aged 20 to 64	+
Collective bargain coverage	%	+
Annual growth rate of output per worker	% of GDP	+
Gender employment gap	Percentage points	-
Long-term unemployment rate	% of active population	-
Labour market slack	%	-
Employment rates of recent graduates	% of population aged 20 to 34	+





Composite Index

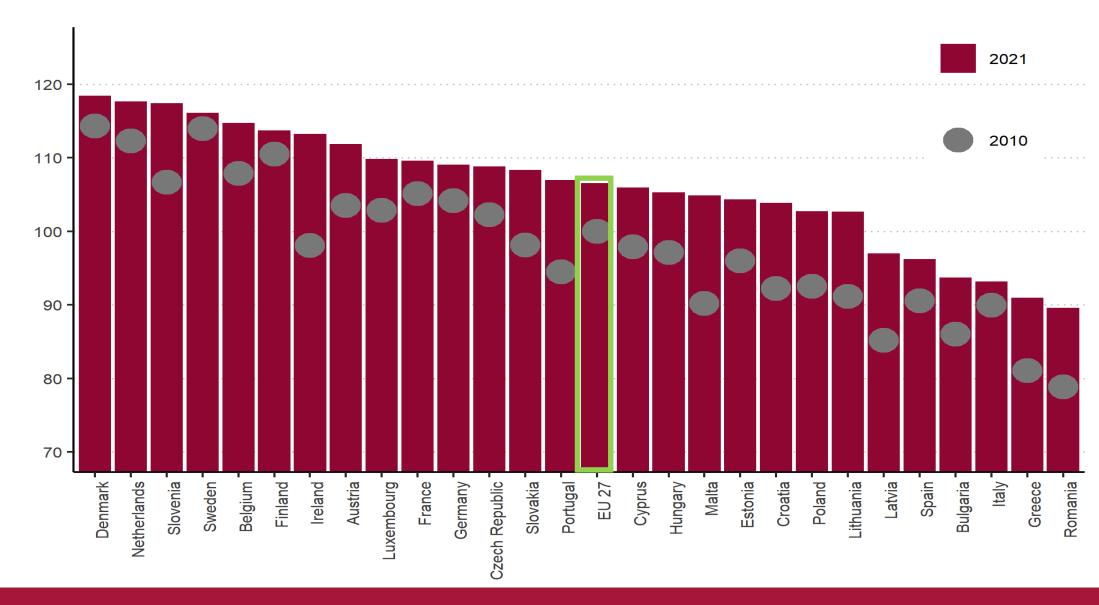
People killed in accidents at work	number per 100 000 employees	-
People 65-w at risk of poverty or social exclusion	% of people 65 and over	-
Neet	% population aged 15-29	-
Involuntary part-time employment	% of the total part-time	-
Vulnerable employment (modeled ILO estimate)	% of total employment	-
Percentage of temporary contracts for people aged 20-		
64 years old	% of total employement	-
Gender pay gap in unadjusted form	% of average gross hourly earnings	-
Female/male ratio of inactive population due to caring	f/m ratio of inactive population	
responsibilities	aged 20 to 64	-
Adult participation in learning	% of population aged 25 to 64	+



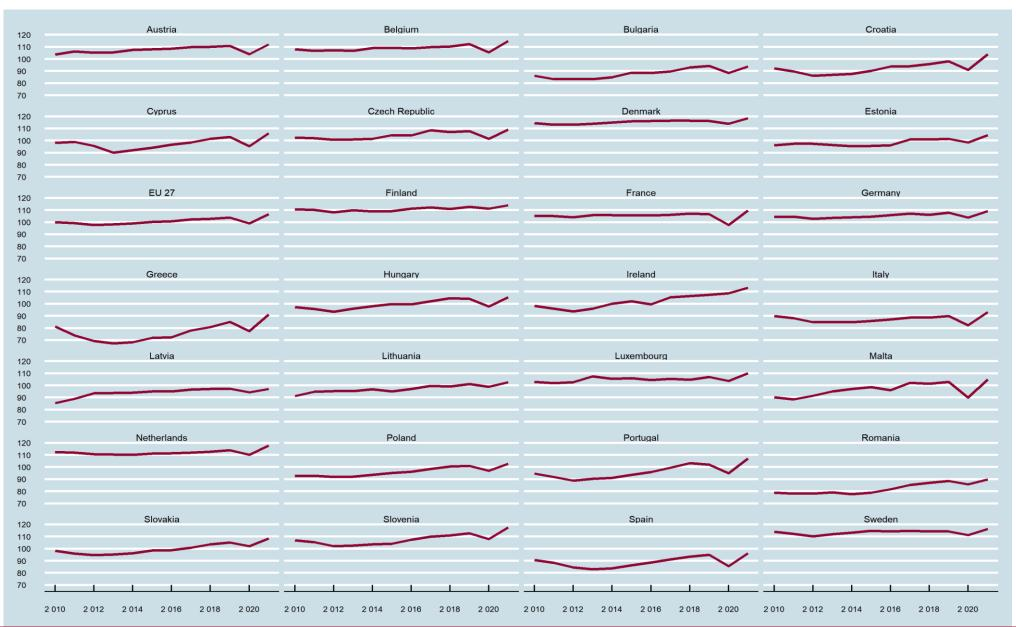


#EU_SDG8 INDEX – GLOBAL (2010-2021)





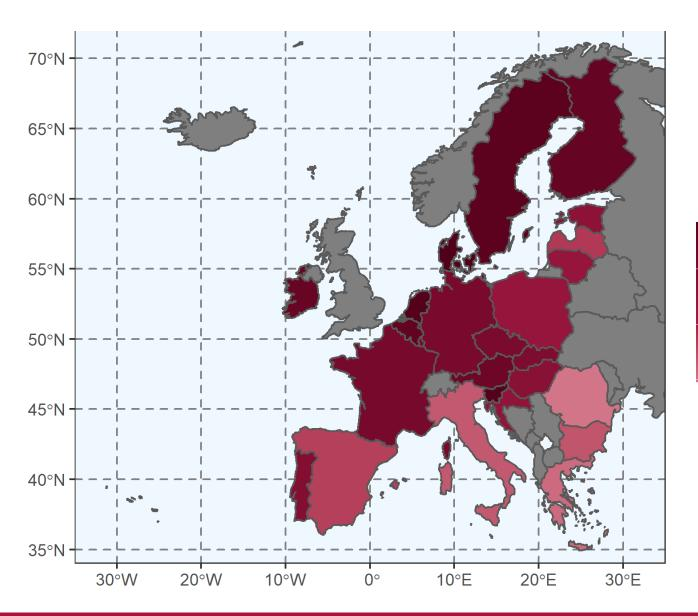
#EU_SDG8 INDEX – GLOBAL (2010-2021) – by country

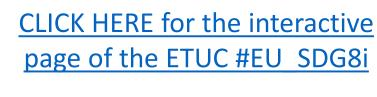




#EU_SDG8 INDEX - GLOBAL (2010-2021)



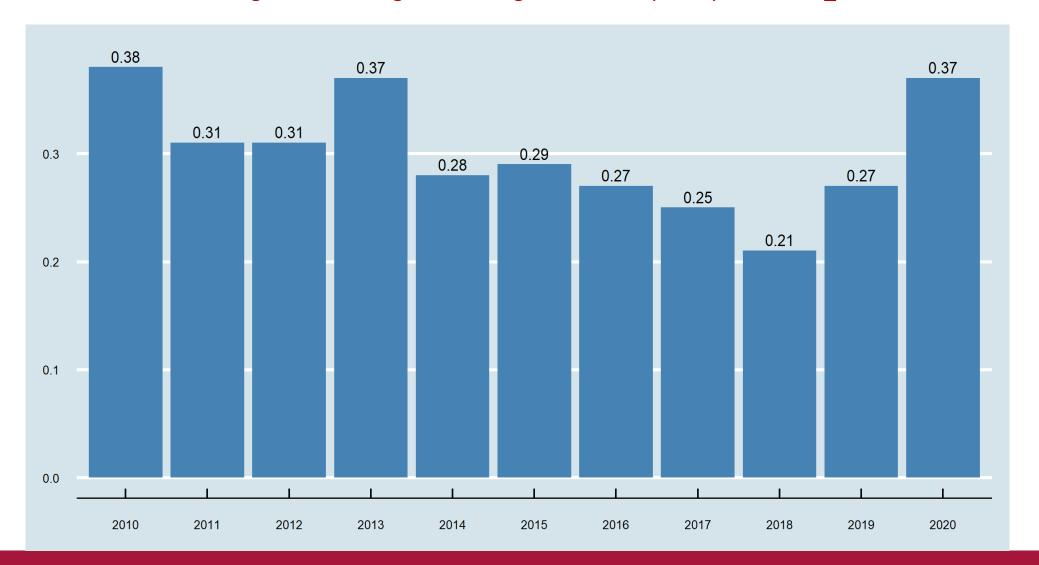




CORRELATION BTW GHG EMISSIONS AND #EU_SDG8i (time)



Linear model estimating the effect of greenhouse gas emissions per capita on #EU_SDG8i

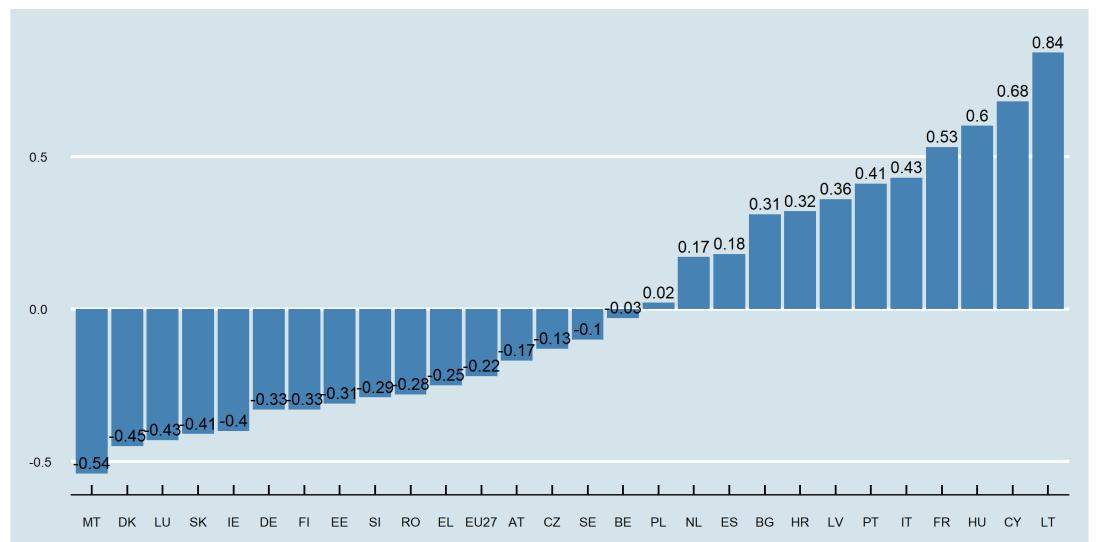




CORRELATION BTW GHG EMISSIONS AND #EU_SDG8 (country)



Correlation between #EU_SDG8i and greenhouse gas emissions per capita. Years 2010 - 2020

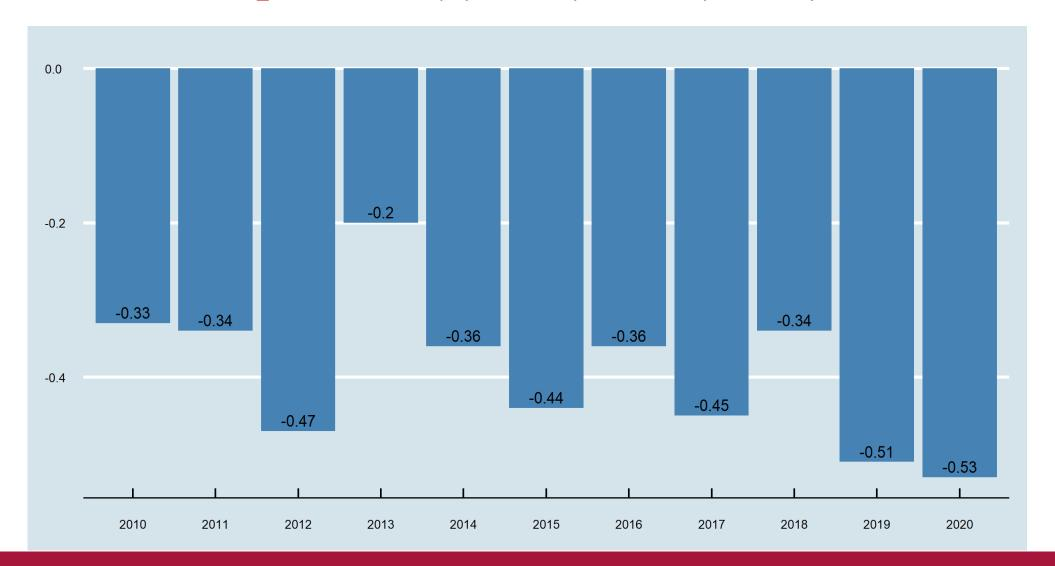




Urban population exposure to air pollution by PM2.5



Correlation between #EU_SDG8i and urban population exposure to air pollution by PM2.5. Years 2010 - 2020

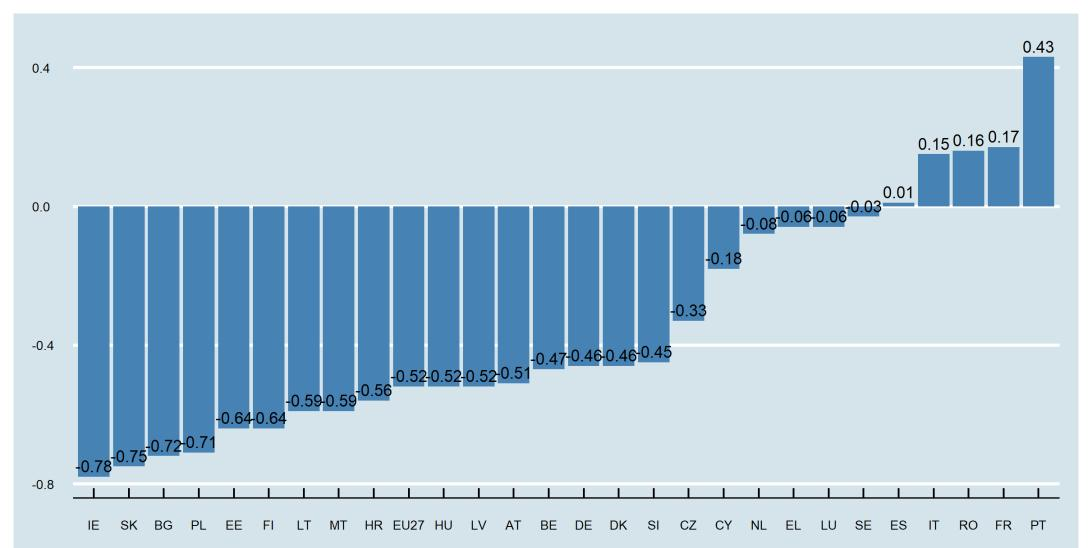




Urban population exposure to air pollution by PM2.5



Correlation between #EU_SDG8i and urban population exposure to air pollution by PM2.5. Years 2010 - 2020

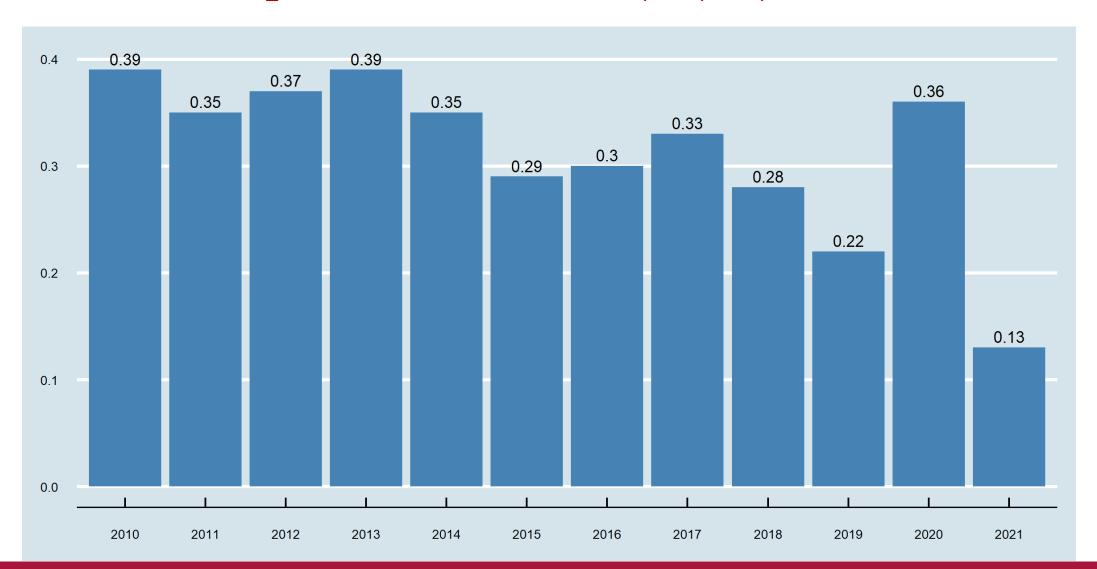




Domestic material consumption per capita



Correlation between #EU_SDG8i and domestic material consumption per capita. Years 2010 - 2021

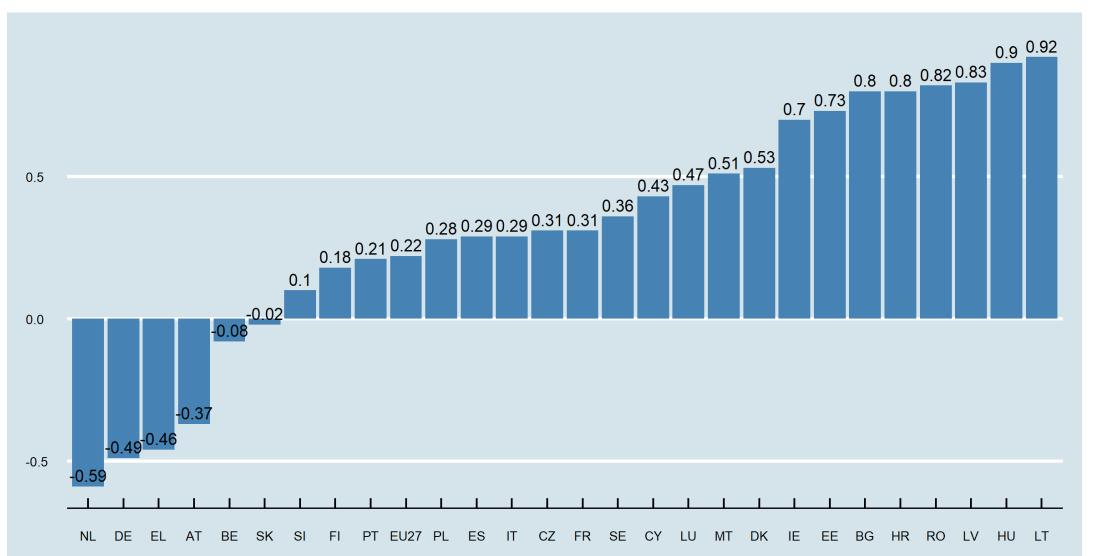




Domestic material consumption per capita



Correlation between SDG8 and domestic material consumption per capita. Years 2010 - 2021





European
Trade Union
Confederation

Confédération européenne des syndicats

Thanks for your attention

gcasale@etuc.org